RGB+CCT Wall-mounted Underwater Lamp

Model No.: UW01 / UW02 CODICE: AV3645XIAA 15W

Product Features

This wall-mounted underwater lamp is designed and developed for underwater lighting; It's with RF module inside. We use LoRa modern technology to fulfill the super long distance controlling. It's controlled by our 433MHz remote control or 433MHz Gateway for smartphone control. The lamp is with Red,Green,blue,cool white and warm white LED chips in side to fulfill the color changing,brightness dimming and dynamic mode controlling. Easy operation.



RGB+CCT 16 millions of colors to choose



433MHz RF wireless transmission technology



Color temperature 2700~6500K



Super long distance 433MHz remote controller control



Dimmable saturation control



Smart phone app control (433MHz Gateway is needed)



Waterproof and dustproof grade IP68

Dynamic Mode Sheet

Number	Dynamic Mode	Brightness & Speed	
1	Mardi Gras	Adjustable	
2	Automatic color change		
3	Sam		
4	Gemstone		
5	Twilight		
6	American		
7	Fat Tuesday		
8	Party		
9	Slow Color Splash		

Parameters

15W RGB+CCT Wall-mounted Underwater Lamp

Model No.: UW01

Input Voltage: AC12V / DC12V~24V

Power: 15W

Working Temperature: -20~45℃ Color temperature: 2700~6500K

Luminous Flux: 1100LM Light Efficiency: 72LM/W

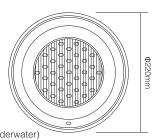
CRI: >80

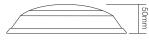
Control distance: 50m (Lamps into 0.5m underwater)

Lifespan: 50000h IP Rate: IP68

Product Weight: 750g

Housing Material: Stainless Steel+PC





27W RGB+CCT Wall-mounted Underwater Lamp

Model No.: UW02

Input Voltage: AC12V / DC12V~24V

Power: 27W

Working Temperature: -20~45°C Color temperature: 2700~6500K

Luminous Flux: 2000LM Light Efficiency: 75LM/W

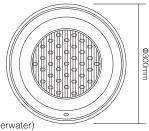
CRI: >80

Control distance: 50m (Lamps into 0.5m underwater)

Lifespan: 50000h IP Rate: IP68

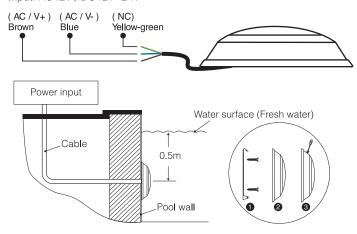
Product Weight: 1225g

Housing Material: Stainless Steel+PC



Connection Diagram

Input: AC12V / DC12V~24V



Link/Unlink

Compatible with "FUT086 remote controller" and "WL-433 433MHz gateway" (Purchased separately)



Switch-OFF to change color instruction

Switch OFF(for 5 s Switch-ON again	econds);	Switch-OFF (For 5-10 seconds); Switch ON again	Switch-OFF (for over 10 seconds); Switch ON again
Switch the colors a	nd dynamic modes in turn		
1. Static Red	9. Mardi Gras		
2. Static Green	10. Automatic color change		
3. Static Blue	11. Sam		
4. Static Yellow	12. Gemstone	Static Red	Status before Switch OFF
5. Static Cyan	13. Twilight		
6. Static Purple	14. American		
7. Static Cool White	15. Fat Tuesday		
8. Static Warm White	16. Party		
	17. Slow Color Splash		

Attention

- Please check whether the input voltage is in accordance with the lighting working voltage, and please check the connection of both the cathode and anode.
- The working Voltage is 24V, the lighting will be damage if the voltage is higher than 24V.
- Non-professional user cannot dismantle the lighting directly, Otherwise it may damage the lighting.
- The working temperature is -20~45℃.
- Please do not use lighting around the mental area and high magnetic field, otherwise, it will badly affect the control distance.
- Users must be correct, strict and solid to install the light; do not use the light on strenuous vibration area.

